

DIXIT RECESSED

A5601121-30K

GENERAL

Series: Dixit Brand: Ivela Division: Architectural

Mounting Type: Recessed Mounting Location: Ceiling Subcategory: Downlight **PHYSICAL** Shape: Round Diameter (mm): 95 Diameter (in): 3 3/4 Depth (mm): 82 Depth (in): 3 1/4 Min. Recessing Depth (mm): 122 Min. Recessing Depth (in): $4\frac{13}{16}$ Weight (kg): 0.4 Weight (lbs): 0.88 Fixture Finish: WHI Cut-out Measurements: 86mm / 3 3/8 **ELECTRICAL**

Input Wattage Range: 10 - 19 W Lamp Type: LED Input Wattage (W): 9.5 Dimming: Tri-Mode (Non-Dimming and Phase Dimming (120Vac only) and 0-10V Dimming) Driver Included: No **Driver Location: Recessed Housing** Driver Type: Constant Current - Universal Driver Class: Class 2 Input Voltage (V): 120 - 277

Constant Current (MA): 350 Delivered Lumen Range: 1000 - 1999 lm Number of LEDs: 1 Color Temperature (°K): 3000 Max. Delivered Lumen (lm): 1000 CRI: >80 CRI Efficiency (%): 91 Lamp Life (hrs): 50000 OPTICAL Optic°: 24

Adjustability: Tilt 20°

RATINGS AND CERTIFICATIONS

Certified By: CSA Certified to UL and CSA Standards IP rating: IP20 IK Rating: IK08 Glare Rating: ≤ 19









L5600421

GENERAL

Series: Dixit Subseries: Dixit RA8 Brand: Ivela

Division: Architectural Mounting Type: Recessed Mounting Location: Ceiling Subcategory: Downlight **PHYSICAL** Shape: Round Diameter (mm): 96 Diameter (in): 3 3/4 Height (mm): 85 Height (in): $3\frac{3}{8}$ Min. Recessing Depth (mm): 125 Min. Recessing Depth (in): $4^{15}/_{16}$ Light Distribution: Direct Weight (kg): 0.5 Weight (lbs): 1.1 Diffuser: Clear Polycarbonate Fixture Finish: MWH Fixture Material: Aluminum Die Cast Cut-out Measurements: 92mm (3 5/8") **ELECTRICAL** Input Wattage Range: 1 - 9 W Lamp Type: LED

Total Output Wattage (W): 6.5 Driver Included: No **Driver Location: Recessed Housing** Housing: See components Constant Current (MA): 250 LED


Color Temperature (°K): 3000 CRI: >80 CRI Lamp Life (hrs): 50000

OPTICAL

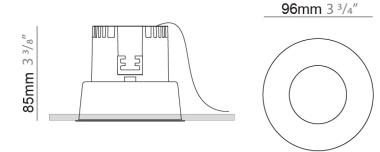
Reflector°: 25

RATINGS AND CERTIFICATIONS

IP rating: IP44











L5600521

GENERAL

Series: Dixit
Subseries: Dixit RA8
Brand: Ivela
Division: Architectural
Mounting Type: Recessed
Mounting Location: Ceiling

Mounting Type: Recessed

Mounting Location: Ceiling

Subcategory: Downlight

PHYSICAL

Shape: Round

Diameter (mm): 96

Diameter (in): 3 ³/₄

Height (mm): 110

Height (in): 4 ⁵/₁₆

Min. Recessing Depth (mm): 150

Min. Recessing Depth (in): 5 ⁷/₈

Light Distribution: Downlight

Weight (kg): 0.5

Weight (lbs): 1.10

Installation Requirement: Housing Required

Fixture Material: Aluminum

ELECTRICAL

Weight (kg): 0.5
Weight (lbs): 1.10
Installation Requirement: Housing Required
Fixture Material: Aluminum

ELECTRICAL
Input Wattage Range: 10 - 19 W
Lamp Type: LED
Total Output Wattage (W): 9.5
Dimming: Tri-Mode (Non-Dimming and Phase Dimming (120Vac only) and 0-10V Dimming)
Driver Included: No
Driver Location: Recessed Housing
Driver Type: Constant Current - Universal
Driver Class: Class 2
Input Voltage (V): 120 - 277
Constant Current (MA): 350

LED

Color Temperature (°K): 3000

Max. Delivered Lumen (Im): 983

Nominal Lumen (Im): 1000

CRI: >80 CRI


Lamp Life (hrs): 50000

OPTICAL

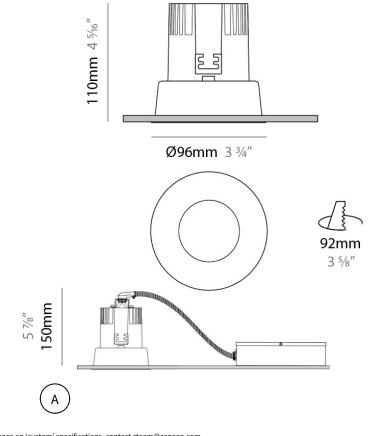
Reflector°: 24

RATINGS AND CERTIFICATIONS

Certified By: Certified for North American Standards
IP rating: IP44









L5600821

GENERAL

Series: Dixit
Subseries: Dixit RA8
Brand: Ivela
Division: Architectural
Mounting Type: Recessed
Mounting Location: Ceiling
Subcategory: Downlight

Mounting Type: Recessed Mounting Location: Ceiling Subcategory: Downlight **PHYSICAL** Shape: Round Diameter (mm): 80 Diameter (in): 3 1/8 Height (mm): 50 Height (in): 1 15/16 Min. Recessing Depth (mm): 90 Min. Recessing Depth (in): 3 % Light Distribution: Downlight Weight (kg): 0.5 Weight (lbs): 1.1 Installation Requirement: Housing Required Fixture Material: Aluminum **ELECTRICAL** Lamp Type: LED

Total Output Wattage (W): 6.5
Input Voltage (V): 120
Constant Current (MA): 350

LED

Color Temperature (°K): 3000

Max. Delivered Lumen (lm): 501

Nominal Lumen (lm): 550

CRI: >80 CRI


Lamp Life (hrs): 50000

OPTICAL

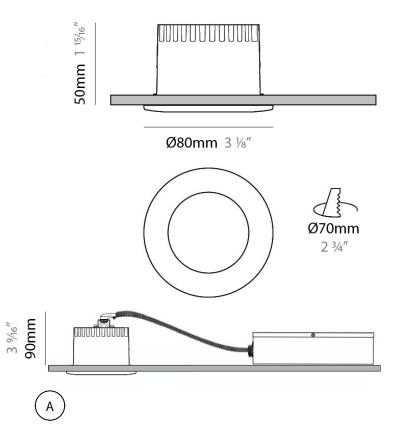
Optic°: 24

RATINGS AND CERTIFICATIONS

Certified By: Certified for North American Standards









L5600921

GENERAL

Series: Dixit Subseries: Dixit RA8 Brand: Ivela Division: Architectural

Mounting Type: Recessed Mounting Location: Ceiling Subcategory: Downlight **PHYSICAL** Shape: Round Diameter (mm): 80 Diameter (in): 3 1/8 Height (mm): 81 Height (in): 3 1/16 Min. Recessing Depth (mm): 121 Min. Recessing Depth (in): 4 3/4 Light Distribution: Downlight Installation Requirement: Housing Required Fixture Material: Aluminum **ELECTRICAL**

Input Wattage Range: 1 - 9 W Lamp Type: LED Total Output Wattage (W): 9.2 Dimming: Tri-Mode (Non-Dimming and Phase Dimming (120Vac only) and 0-10V Dimming)

Driver Included: No

Driver Location: Recessed Housing Driver Type: Constant Current - Universal

Driver Class: Class 2

Input Voltage (V): 120 - 277

Constant Current (MA): 250

LED

Color Temperature (°K): 3000 Max. Delivered Lumen (lm): 983 Nominal Lumen (lm): 1000 CRI: >80 CRI Lamp Life (hrs): 50000

OPTICAL

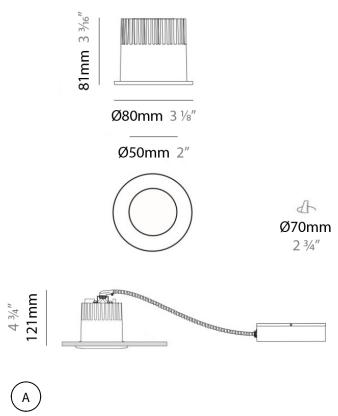
Opticº: 24

RATINGS AND CERTIFICATIONS

Certified By: CSA Certified to UL and CSA Standards IP rating: IP44

PROJECT TYPE NOTES QUANTITY DATE





LEGEND

T	Total No.				anasial LED (upon request) DCD DCDW tunable
<u></u>	floor-mounted	¥	pivotable	⊛	special LED (upon request) RGB, RGBW, tunable, gold+, meat+, art+, fashion+
7	wall and ceiling: recessed and surface mounted	J	rotating	0	warm dim / natural dimming LED
$\overline{\uparrow}$	ceiling-mounted and wall-mounted	Œ	illuminate tilted	0	rechargeable battery powered
\rightarrow	wall-mounted	I	color of suspension cable	<u></u>	fixture with natural vivid LED (upon request)
Y	omni-directional light distribution	 →	length of suspension cable	CRI	color rendering index
$\dot{\Delta}$	direct light distribution		reflector degree selection	°K)	color temperature
X	direct/indirect light distribution	s s	super spot	(LM)	lumen (luminous flux)
Y	indirect light distribution	*	lens	₩	efficacy (lumens per watt)
	asymmetric light distribution	\otimes	lens pack	UGR	Unified Glare Rating (UGR) range from 5-40
	aura light distribution	0	shine ring	*	marine grade (AISI 316 stainless steel)
R	round wall or ceiling cut-out	\odot	integrated shine ring with diffuser	30	walk on
\Box	square wall or ceiling cut-out		free individual colors 01-29	②	drive on
4	the supplied jig specifies the cutout dimensions	Ċ	individual colors: 00 (free of charge), 01-25 (extra charge)	DSC	Dark Sky Compliance
□+, +	minimum distance (meters) lamp - object	♦	luminaire part to be colored (F1)	Ġ	Americans with Disabilities Act (less than 4" off the wall located between 27"-84" from floor)
$\hat{\pm}$	recessed depth		luminaire part to be colored (F2)		lamp protected against explosion
1	ceiling thickness in mm	•	luminaire part to be colored (F3)		blown glass using traditional methods by master glass blower
1	ceiling thickness selection		luminaire part to be colored (F4)		acoustic material
	dimmable DP (phase), DV (0-10V), DD (dali), DS (step-dim)	•	luminaire part to be colored (F5)		protection class I, protection insulation
	included or excluded LED driver/transformer/ control gear	•	color of 3-circuit adaptor		protection class II, protection insulation
প	separately switchable	\odot	indirect diffuser	. (1)	ETL Certified to UL and CSA Standards
9	sensor	0	direct diffuser	.(H).s	UL Certified to UL and CSA Standards
	remote control	0	ball-proof (upon request)	(II)	CSA Certified to UL and CSA Standards
9	available upon request	0	accessory	Z	Certified for North American Standards

IP RATING

IP20	protected against ingress of solid bodies greater than 12.5mm (finger)
IP33	protected against ingress of solid bodies greater than 2.5mm protected against sprays of water up to 60 degrees from the vertical (rain)
IP40	protected against ingress of solid bodies greater than 1mm (wire) no protection against the ingress of moisture
IP43	protected against ingress of solid bodies greater than 1mm (wire) protected against sprays of water up to 60 degrees from the vertical (rain)
IP44	protected against ingress of solid bodies greater than 1mm (wire) protected against water splashed from all directions
IP54	protected against limited ingress of dust (wet rooms/covered outdoor areas) protected against water splashed from all directions
IP65	protected against ingress of dust protected against jets of water
IP66	protected against ingress of dust protected against powerful jets of water or heavy seas
IP67	protected against ingress of dust protected against immersion of water between 15cm - 1m for 30 minutes
IP68	protected against ingress of dust protected against immersion of water under pressure for long periods

IK RATING

IK01	protected against 0.14 joules impact (equivalent to 0.25kg mass dropped from 56mm above the surface)
IK02	protected against 0.2 joules impact (equivalent to 0.25kg mass dropped from 80mm above the surface)
IK03	protected against 0.35 joules impact (equivalent to 0.25kg mass dropped from 140mm above the surface)
1K04	protected against 0.5 joules impact (equivalent to 0.25kg mass dropped from 200mm above the surface)
IK05	protected against 0.7 joules impact (equivalent to 0.25kg mass dropped from 280mm above the surface)
IK06	protected against 1 joules impact (equivalent to 0.25kg mass dropped from 400mm above the surface)
IK07	protected against 2 joules impact (equivalent to 0.5kg mass dropped from 400mm above the surface) $$
IKOB	protected against 5 joules impact (equivalent to 1.7kg mass dropped from 300mm above the surface) $$
IK09	protected against 10 joules impact (equivalent to 5.0kg mass dropped from 200mm above the surface)
IK10	protected against 20 joules impact (equivalent to $5.0 kg$ mass dropped from $400 mm$ above the surface)